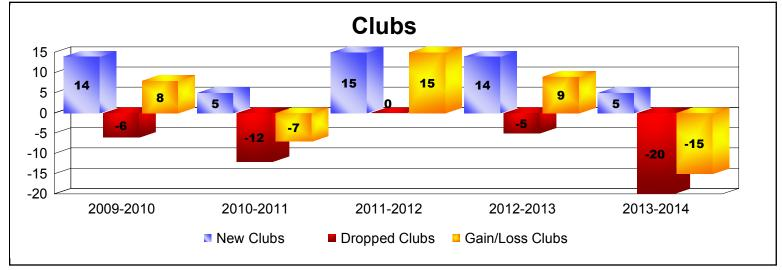
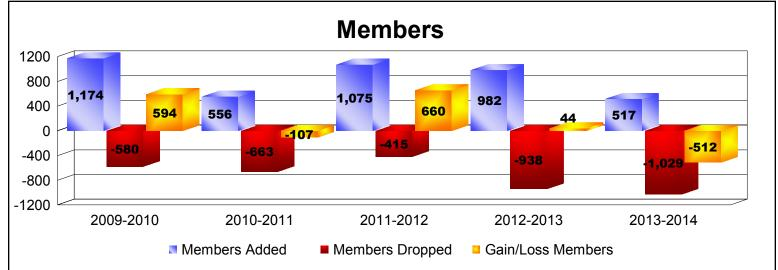
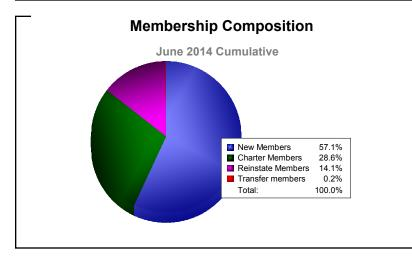
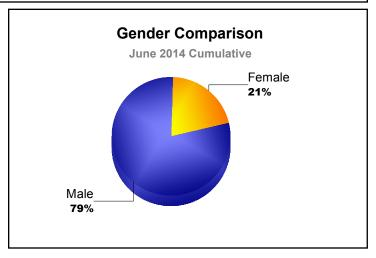
District 322C3 As of June 2014 Cumulative

Year	New Clubs	Dropped Clubs	Gain/ Loss Clubs	New Members	Charter Members	Reinstate Members	Transfer Members	Total Member Added	Total Members Dropped	Gain/ Loss Members
2009-2010	14	-6	8	816	324	31	3	1174	-580	594
2010-2011	5	-12	-7	402	119	33	2	556	-663	-107
2011-2012	15	0	15	579	329	165	2	1075	-415	660
2012-2013	14	-5	9	462	356	154	10	982	-938	44
2013-2014	5	-20	-15	295	148	73	1	517	-1029	-512
Average	11	-9	2	511	255	91	4	861	-725	136









MBR0065 Page 1 of 1 9/2/2014 12:30:25PM